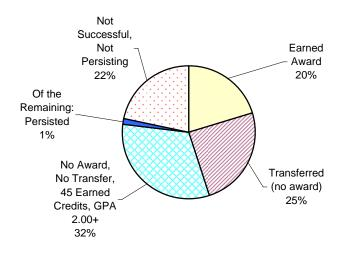
### Degree Progress and Success Analysis Fall 2003 Cohort Group Comparisons

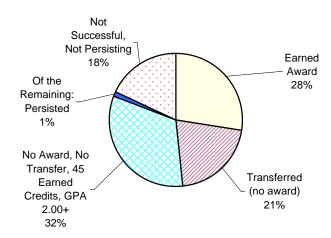
#### **All Cohort Students**



## All Cohort Students:

First-time credit students with 27+ attempted credits within two years who took a math placement test and who declared a major with a specific math course required. Cohort analysis was at the completion of four years.

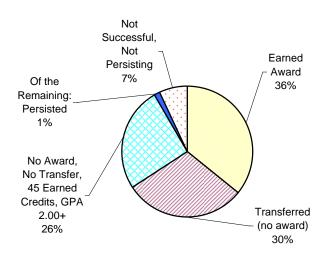
### **Group 1: Degree Ready**



Group 1
Degree Ready:

Cohort students were considered degree-ready if they tested into the math requirement of their self-declared major.

# **Group 2: Not Degree Ready Developmental Completers**

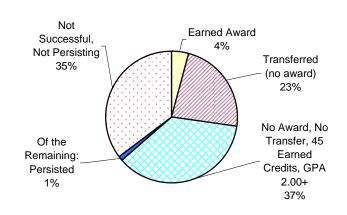


### Group 2

Not Degree Ready, Developmental Completers:

Cohort students were considered not 'degree-ready, developmental completers' if they tested below the math requirement of their majors and completed the developmental math courses within four years.

# **Group 3: Not Degree Ready Non Developmental Completers**



Group 3

Not Degree Ready, Non-Developmental

### Completers:

Cohort students were considered not 'degree-ready, non-developmental completers' if they tested below the math requirement of their majors and had not completed the developmental math courses within four years.